

▲□▶ ▲□▶ ▲ 三▶ ▲ 三▶ 三三 - のへぐ

## LMM

### Understandability of Multi-Modal LLMs

### Presented by Hantao Zhou

UHH

December 19, 2023



LMM Architectures LMM Training LMM Data Construction LMM Evaluation

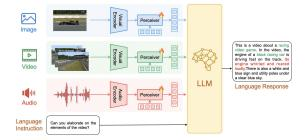
Robotic Stuff

Summary





### ChatBridge: Zhao et al. (2023) Model Architecture

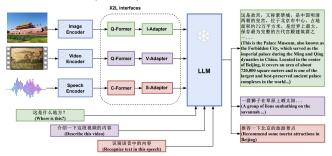


- ImageEncoder/VideoEncoder: ViT-G
  - Sample four frames from each video, concatenate frame features as the video features.
- AudioEncoder: BEATs Chen et al. (2022)
  - Divide into 10-second clips, concatenate the clip features as the audio features.
- Large Language Model: Vicuna-13B
  - Perceiver: transformer-decoders (only train the perceivers and their learnable query tokens).

Robotic Stuff

▲ロ ▶ ▲周 ▶ ▲ 国 ▶ ▲ 国 ▶ ● の Q @

# X-LLM Chen et al. (2023)

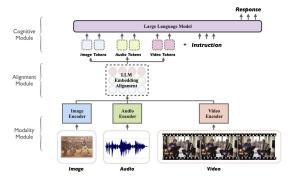


- X Encoders
  - The image and video encoders share a pre-trained ViT-G (T frames)
  - The speech encoder consists of convolution layers and a conformer structure Gulati et al. (2020)
- X2L interface
  - The Image and Video Q-former: initialized from BLIP2's second stage of Q-Former
  - C-former: CIF module Dong and Xu (2020) and a 12-layer transformer structure (frame-level to token-level)
  - I/V/A-Adapter: linear layers
  - LLM: ChatGLM-6B



▲ロ ▶ ▲周 ▶ ▲ 国 ▶ ▲ 国 ▶ ● の Q @

# MACAW-LLM Lyu et al. (2023)



- Model Architecture
  - Modality Encoder
    - Visual Modality Encoder: CLIP (CLIP-VIT-B/16)
    - Audio Modality Encoder: WHISPER (WHISPER-BASE)
  - Large Language Model: LLaMA-7B
  - Alignment Model
    - h1 = Linear(Conv1D(h)), ha = Attn(h1, E, E) (1)
  - LLM: LLAMA-7B



▲□▶ ▲□▶ ▲□▶ ▲□▶ □ のので

# ImageBind Girdhar et al. (2023)

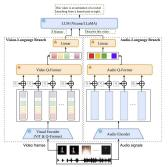


#### Motivation

- The absence of large quantities of multimodal data where all modalities are present together.
- Utilize binding property of images and show that just aligning each modality's embedding to image embeddings leads to an emergent alignment across all of the modalities.
- Emergent Zero-shot Alignment
  - ImageBind aligns (I,M) by using contrastive learning, aligning every other modality to image I.
  - By training (I,M1) and (I,M2), (M1,M2) will be aligned together.



# Video-LLaMA Zhang et al. (2023)

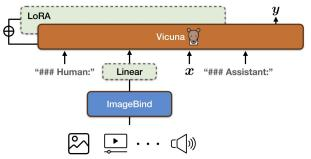


- Vision-Language Branch
  - Frozen image-encoder (ViT-G/14) embeds each video frame (N frame)
- Audio-Language Branch
  - Scarcity of audio-text data; train the audio-language branch using visual-text data.
  - Pre-trained 'audio' encoder (ImageBind Image Branch), bridge the ImageBind with the LLM.
- Q-former (same architecture as Q-Former in BLIP-2)
- ► Linear layer to adapt the representations to the input of LLMs.



▲ロ ▶ ▲周 ▶ ▲ 国 ▶ ▲ 国 ▶ ● の Q @

# PandaGPT Su et al. (2023)



### Motivation

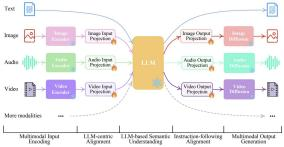
- leverages the power of multimodal encoders from ImageBind to bind all the modalities to image
- then align the ImageBind to the LLM by image-text instruction dataset

- Imagebind encoders for all modalities
- LLM: Vicuna-7b/13b
- a linear projection layer f to connect the representation produced by ImageBind to Vicuna



▲ロ ▶ ▲周 ▶ ▲ 国 ▶ ▲ 国 ▶ ● の Q @

# NExT-GPT Wu et al. (2023)



#### Motivation

Multimodal Large Language Models (MM-LLMs) have made exciting strides, they mostly fall prey to the limitation of only input-side multimodal understanding, without the ability to produce content in multiple modalities.

- Multimodal Encoding Stage: ImageBind + Linear projection layer
- LLM: Vicuna-7b
- Multimodal Decoding Stage: Transformer-based projection layer + Diffusion Models (stable diffusion, zeroscope, AudioLDM)
- To solve the OOD problem, during multimodal alignment training, they use image, video, audio-text pairs.



▲ロ ▶ ▲周 ▶ ▲ 国 ▶ ▲ 国 ▶ ● の Q @

### Multi-Modal LLM Training

### One stage training (Instruction-Tuning)

- Macaw-LLM: image, audio, video language instruction-response data
- PandaGPT: image-language instruction-response data

### Two stages training (Multimodal-Alignment + Instruction-Tuning)

- ChatBridge
  - 1. image, audio, video language paired data;
  - 2. multimodal language instruction-response data

### X-LLM

- 1. image, speech, video language paired data
- 2. multimodal language instruction-response data;

### Video-LLaMA

- 1. image, video language paired data
- 2. image, video language instruction-response data;

### NExT-GPT (Understanding Branch)

- 1. image, audio, video language paired data
- 2. multimodal language instruction-response data





▲□▶ ▲□▶ ▲□▶ ▲□▶ ▲□ ● ● ●

## Categorization

### Benchmark adaptation

- PandaGPT: 160k image-language instruction-following data (MiniGPT-4, LLaVA)
- Video-LLaMA: 1. Webvid-2M + CC595K; 2. MiniGPT-4 + LLaVa + Video-Chat

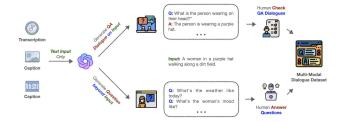
### Expert Tools

- ChatGPT-aided
  - X-LLM
  - Macaw-LLM
- ChatGPT + Other Specific Tools
  - ChatBridge
  - NExT-GPT



▲ロ ▶ ▲周 ▶ ▲ 国 ▶ ▲ 国 ▶ ● の Q @

### Macaw-LLM Data Construction



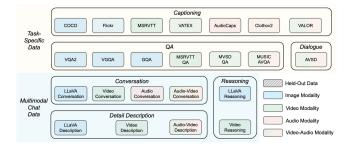
Utilize GPT-3.5-TURBO, generate 10 instruction-response pairs within a single query

- Text Instruction Dataset: Alpaca instruction dataset (52,000 instruction-response examples)
- Image Instruction Dataset: curate around 69K instruction-response pairs by generating them from COCO image captions
- Video+Audio Instruction Dataset: generate approximately 50K video instruction-response examples by utilizing the video captions from the Charades and AVSD



▲□▶ ▲□▶ ▲□▶ ▲□▶ □ ● ●

## ChatBridge Data Construction



Multi-Modal Alignment Dataset

- image-text: MS-COCO, SBU Captions, Conceptual Captions, LAION-115M
- video-text: Webvid10M
- audio-text: WavCaps
- Uni-Modal Instruction Dataset
- Task-Specific Data: VQA2, VG-QA, COCO Caption; MSRVTTQA, MSRVTT Caption; AudioCaps
- For each task, ChatGPT derive 10-15 unique instruction templates
- Specify desired response style (short, brief, single sentence)



▲ロ ▶ ▲周 ▶ ▲ 国 ▶ ▲ 国 ▶ ● の Q @

# Categorization

- Some of the Multi-Modal LLMs don't have a comprehensive evaluation, only case studies are provided.
  - Case Study
    - Video-LLaMA
    - Macaw-GPT
    - PandaGPT
  - Close-End Evaluation
    - ChatBridge: unimodal + multimodal zero-shot task-specific evaluation \_\_\_\_
    - X-LLM: ASR ablation study (non zero-shot task-specific evaluation)
    - NExT-GPT: unimodal non zero-shot task-specific evaluation
  - Open-End Evaluation
    - ChatBridge: umimodal + multimodal GPT scoring
    - X-LLM: image-text GPT scoring (same as LLaVA)

▲ロ ▶ ▲周 ▶ ▲ 国 ▶ ▲ 国 ▶ ● の Q @

# Evaluation Results of ChatBridge

Table 1: Zero-shot evaluation of SoTA methods on unimodal input tasks. We report the accuracy for QA tasks and the CIDEr [55] score for captioning tasks.

Methods				NoCaps Caption	Video-Te MSVD OA	Audio-Text Tasks Clothov2 Caption	
Finetuned SoTA	66.1	65.1 [70]	67.4 [72]	121.6 [31]	60.0 [12]	Caption 95.8 [12]	48.8 [38]
Flamingo-9B [3]	44.7		61.5		30.2	39.5	
		-		-			-
Flamingo-80B [3]	50.6		67.2	-	35.6	46.7	-
BLIP-2 (FlanT5-XXL) [17]	-	42.4	73.7	98.4	34.4	-	-
BLIP-2 (Vicuna-13B) [17]	-	32.3	71.6	103.9	20.3	-	-
ChatBridge w/o MULTIS	41.4	37.4	77.7	107.5	23.5	47.7	22.4
ChatBridge	45.2	41.8	82.5	115.7	45.3	48.9	26.2

Table 2: Zero-shot evaluation of the effect of multimodal inputs on multimodal input tasks.

Input Modality	AVSD BLEU-4	Dialogue CIDEr	VALOR O BLEU-4	CIDEr	MUSIC-AVQA Acc.	
Finetuned SoTA	40.0 [44]	108.5 [44]	9.6 [12]	61.5 [12]	78.9 [12]	
Video	28.3	73.1	2.8	22.3	33.1	
Audio Video+Audio	20.2 29.8	46.2 75.4	0.3	5.2 24.7	28.9 43.0	

Uni-Modal Results

On image-text, video-text datasets, it achieves comparable performance

### Multi-Modal Results

- Ablation study for using Multi-Modal dataset, better performance across all three tasks
  - Incorporating both video and audio for solving these tasks.





### Evaluation Results of X-LLM and NExT-GPT

Method	B@4	METEOR	CIDEr	Method	SPIDEr	CIDEr	Method	B@4	METEOR
Oscar [46]	36.58	30.4	124.12	AudioCaps [38]	0.369	0.593	ORG-TRL [105]	43.6	28.8
BLIP-2 [43]	43.7		145.8	BART [26]	0.465	0.753	GIT [85]	54.8	33.1
OFA [86]	44.9	32.5	154.9	AL-MixGen [39]	0.466	0.755	mPLUG-2 [91]	57.8	34.9
CoDi [78]	40.2	31.0	149.9	CoDi [78]	0.480	0.789	CoDi [78]	52.1	32.5
NExT-GPT	44.3	32.9	156.7	NExT-GPT	0.521	0.802	NExT-GPT	58.4	38.5

Table 6:Image-to-text genera- Table 7:Audio-to-text genera- Table 8:Video-to-text genera-tion (image captioning) results on tion (audio captioning) results tion (video captioning) resultstion (video captioning) resultsCOCO-caption data [50].on AudioCaps [38].on MSR-VTT [92].

Results of X-LLM

- Uni-modal evaluation on image-text: comparable results with LLaVA, use of the BLIP2 pretrained Q-Former parameters significantly improves the model's performance.
- Results of NExT-GPT
  - Can mostly achieve much better performance on the X-to-text generation than the CoDi baseline, owing to the direct generation of texts from LLM, which is inherently expertized by the LLM.

Robotic Stuff



▲□▶ ▲□▶ ▲□▶ ▲□▶ □ のQ@

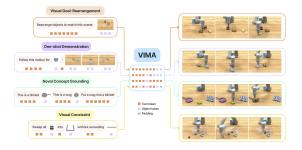
### Why is it so small

- the main topic today is LMM sorry for the mis-propaganda
- this area is of high potential yet remains lacking of explorations

Robotic Stuff

▲ロ ▶ ▲周 ▶ ▲ 国 ▶ ▲ 国 ▶ ● の Q @

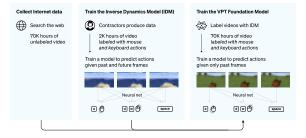
## VIMA



- Multimodal prompting formulation that converts diverse robot manipulation tasks into a uniform sequence modeling problem.
- ▶ T-5 for words, Masked RCNN for visual

▲ロ ▶ ▲周 ▶ ▲ 国 ▶ ▲ 国 ▶ ● の Q @

# VPT



- Use vast data collected from Internet as the demonstration for the construction of the IDM
- Utilizes the principle of weak supervision to train the ultimate model

## VILA

Please pass me the blue empty plate.





1. Pick up apple 2. Place apple on table

Pick up banana
Place banana on table

5. Pick up blue plate 6. Place blue plate in human hand

We are having an art class, please prepare an area for the children.



2. Place screwdriver in box





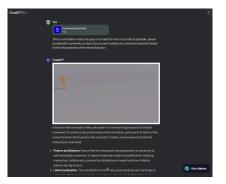


Fig. 3: Bustration of the execution of VLA. (left) and the decision-making process of SayCan (right). In the Bring Empty Plate task, the robot must point plate and banan for the blue plate. However, SayCan's initial step is to directly pick up the blue plate. In the Prepare Art Class task, while the scissor is supposed to remain on the table, SayCan ecronecoustic picks up the scissor and places it that a bat.

- Utilized the COT and GPT4V, add te closed-loop structure
- Mostly focuses on the reasoning performance in complicated scenario and tasks
- However most of the improvement are based on GPT-4V

▲□▶ ▲□▶ ▲□▶ ▲□▶ ▲□ ● ● ●

## Pre-experiments based on GPT-4V



- Can separate into several frames and explain accordingly
- Can detect the main object
- Can provide a vague description of the posture
- Have hallucinations, like saying there are two person when the fact being One
- Have off course results, like providing the method rather than the results
- but all of the cons can be solved by training our own model





▲□▶ ▲□▶ ▲□▶ ▲□▶ ▲□ ● ● ●

### Main Trend

- ► The entire Robotic-LLM work tends to combine with LMM
- LMM performs well in the planning task, yet others still remains to explore
- GPT-4V show a potential in recognizing the robot scenarios
- Weak supervision is widely accepted in LMM data constructions

Robotic Stuff



▲□▶ ▲□▶ ▲□▶ ▲□▶ ▲□ ● ● ●

# Ongoing Proj. 1.

- Using simulated sceneries to train the models capabilities of providing valuable feedback
- Motivated by the self-supervised type of work in robotics and LMM's capabilities
- Serve as a further exploration based on the idea of EUREKA

Robotic Stuff



▲□▶ ▲□▶ ▲ 三▶ ▲ 三▶ 三三 - のへぐ

### Possible Proj. 2.

- Based on real robotics
- Whether the LMM can decide the actual performance in real scenario fits the Human's Desire.